

MATTHIAS DUPLEX 1107.224

In addition to our Terms and Conditions (the "Terms"), please be aware of the following:

Art Form Architecture, LLC ("Artform") requires that our Drawings be built substantially as designed. Artform will not be obligated by or liable for use of this design with markups as part of any builder agreement. While we attempt to accommodate where possible and reasonable, and where the changes do not denigrate our design, any and all changes to Drawings must be approved in writing by Artform. It is recommended that you have your Drawing updated by Artform prior to attaching any Drawing to any builder agreement. Artform shall not be responsible for the misuse of or unauthorized alterations to any of its Drawings.



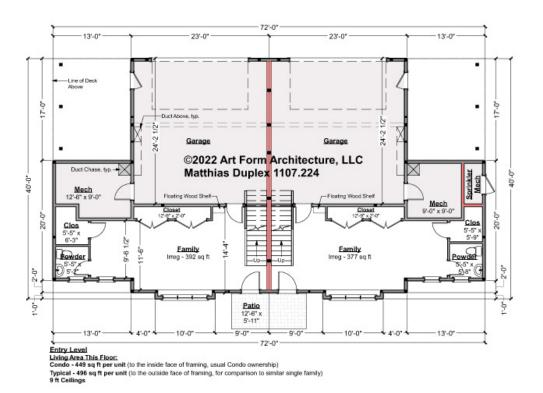
Width 72.00 FT	Depth 40.00 FT	Height 35.58 FT
Width 12.00	Deptii +0.00	Height 33.30

LIVING AREA	4906 ^{FT}	BEDROOMS	6	BATHROOMS	8
Main	2453 ^{FT}	Main	3	Main	4
Future	0 FT	Future	0	Future	0
2 nd Unit	2453 ^{FT}	2 nd Unit	3	2 nd Unit	4



MATTHIAS DUPLEX - 1ST FLOOR 1107.224

Some features shown are optional. Your Purchase & Sale Agreement governs, whether items are labeled "optional" in this document or not.



CLG HT POSSIBLE 8'-0"

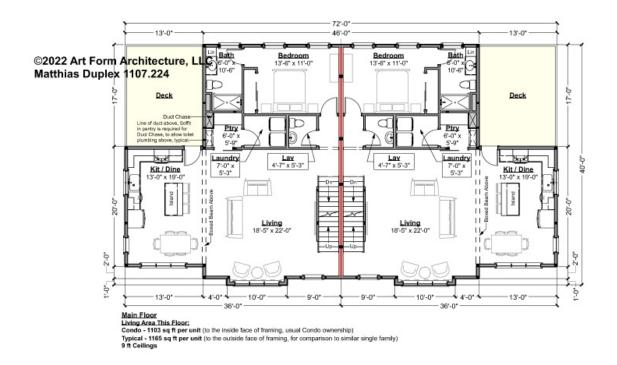
* Major Change Fee, see website plan page for cost

F1 LIVING AREA	992 ^{FT}	F1 BEDROOMS	0	F1 BATHROOMS	1
Main	496.00 FT	Main		Main	0.50
Future	FT	Future		Future	
2 nd Unit	496.00 FT	2 nd Unit		2 nd Unit	0.50

CLG HT SHOWN 9'-0"

MATTHIAS DUPLEX - 2ND FLOOR 1107.224

Some features shown are optional. Your Purchase & Sale Agreement governs, whether items are labeled "optional" in this document or not.



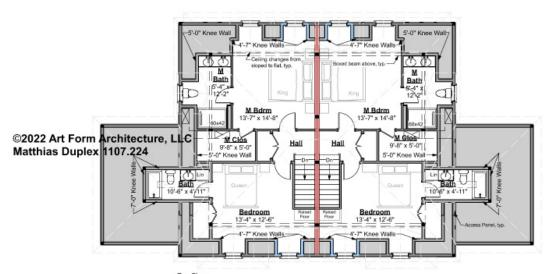
CLG HT SHOWN 9'-0" CLG HT POSSIBLE 8'-0"

* Major Change Fee, see website plan page for cost

F1 LIVING AREA	2330 ^{FT}	F1 BEDROOMS	2	F1 BATHROOMS	3
Main	1165.00 FT	Main	1.00	Main	1.50
Future	FT	Future		Future	
2 nd Unit	1165.00 FT	2 nd Unit	1.00	2 nd Unit	1.50

MATTHIAS DUPLEX - 3RD FLOOR 1107.224

Some features shown are optional. Your Purchase & Sale Agreement governs, whether items are labeled "optional" in this document or not.



Top Floor Living Area This Floor:

Condo - 729 sq ft per unit (to the inside face of framing, usual Condo ownership)

Typical - 792 sq ft per unit (to the outside face of framing, for comparison to similar single family) 9 ft Ceilings

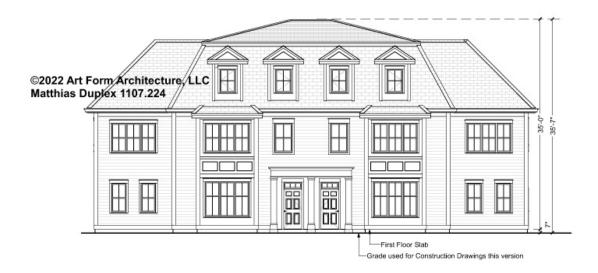
CLG HT SHOWN 9'-0" CLG HT POSSIBLE 9'-0"

* Major Change Fee, see website plan page for cost

F1 LIVING AREA	1584 ^{FT}	F1 BEDROOMS	4	F1 BATHROOMS	4
Main	792.00 ^{FT}	Main	2.00	Main	2.00
Future	FT	Future		Future	
2 nd Unit	792.00 ^{FT}	2 nd Unit	2.00	2 nd Unit	2.00



MATTHIAS DUPLEX - FRONT ELEVATION 1107.224





MATTHIAS DUPLEX - RIGHT ELEVATION 1107.224

_





MATTHIAS DUPLEX - REAR ELEVATION 1107.224





MATTHIAS DUPLEX - LEFT ELEVATION 1107.224





MATTHIAS DUPLEX - REAR RENDER 1107.224

